

WAA Executive

BDARD OF DIRECTORS President Paolo Perseghin (Italy)

President-elect William Clark (Canada)

Past President Hiroshi Tsuda (Japan)

Vice Presidents Tom Price (The Americas) Osman Ilhan (Asia) Hans Vrielink (Europe)

General Secretary Olivier **Garraud** (France)

Treasurer Zbigniew Szczepiorkowski (USA)

Allied Health Liaison Kerri Gallo (Canada)

Industry Liaison Victor Turpaud (USA)

COUNCILLORS

A. Mendrone, Brazil	ABHH
A. G. Márquez, Mexico	AMMTAC
J. Schwartz, USA	ASFA
G. Rock, Canada	CAG
J. Hou, PR China	CSID
V. Witt, Europe	ESAD
M. Lozano, Europe	ESFH
J. Dervenoulas, Greece	HHS
R. Srivastava, India	ISA
W. Ramlow, International	ISFA
K. Han, Korea	KSFA
P. Caguica, Philippines	PSHBT
O. Hequet, France	SFH
P. Accorsi, Italy	SIdEM
F. Altuntaş, Turkey	AZT

WAA Operations Office 199-435 St. Laurent Blvd Ottawa, Ontario K1K 2Z8 CANADA

Phone: (613) 748-9613 Fax: (613) 748-6392 waa@worldapheresis.org

http://worldapheresis.org

Message from the WAA President

Dear Colleagues and Friends.

Paolo Perseghin, MD President, WAA The next WAA meeting will be held in the magnificent city of Paris in spring 2016 (April 27-29). The Meeting will be coorganized jointly by SFH and WAA and the scientific committee will include representatives from SFH, WAA and ESFH.

The ESFH will be charged with the educational program for international guests. The program, drafted by the committee has received your suggestions and proposals about possible topics.

In the field of apheresis, both from a technical and a clinical point of view, there are so many exciting topics to be discussed or revised due to the emerging scientific evidence. In 2014, for instance, the Ebola outbreak in some central African countries resulted in many thousands of infected people with roughly a 50 % mortality rate and, to date, in more than 7,000 deaths. In many instances, local health systems proved to be inadequate to face the challenge, and only the support given locally by international non-profit organizations such as *Medecins sans Frontieres*, Emergency and others proved effective in reducing the death toll.

Furthermore, in many instances several infected individuals survived Ebola thanks to appropriate, even if somehow empiric, supportive treatment. This included antibiotics, hydration and hemocomponent support, the latter including plasma collected from convalescent patients either by processing whole blood units or, when the collection had been performed in more industrialized countries, by using donor apheresis devices (http://www.euro.who.int/

What role could be better played in this field by an international scientific society? As reported by Olivier

Garraud, current WAA secretary, on behalf of the whole WAA board (*World Apheresis Association letter to the WHO: the World Apheresis Association urges the development of preparedness plans to make specific plasma available when urgently needed*, <u>Transfus Apher Sci.</u> 2014 Dec;51(3):2-3. doi: 10.1016/j.transci.2014.11.007) our intervention should be aimed to increase local professionals' skills and preparedness to fight epidemic outbreaks, at least by ensuring adequate and effective medical treatment, including transfusion support.

Needless to say, all the above is costly, and will require both financial support by national and international authorities and local health personnel training. The latter should be one of our tasks, and I consider it worthwhile to foster this aim possibly with the support of companies operating in the field. It could seem to be ambitious but I think that it should be considered of general interest both from a scientific point of view and even from an economic point of view. In fact, if we should try to estimate all the Ebola epidemic-related costs (medical interventions from abroad, sanitary controls performed all over the world at customs, etc), it would be for sure less costly to set up and improve appropriate and efficient task forces.

Moreover, more and more clinical data are being collected on therapeutic apheresis safety procedures and on patients' clinical outcome through the efforts made by different national registries. Thus, we should put our data together within the WAA registry to rapidly get more scientifically sound evidence, mostly for those emerging indications for apheresis, such as for patients with antineuronal antibodies or for those who undergo immunoadsorption or immunomodulating procedures, for instance.

Finally, I would like to thank, in advance, Dr Farhad Heshmati, President of the SFH, and Prof. Loïc Guillevin, past-President and founder of the WAA, for their commitment and advice in organizing the 2016 SFH and WAA meeting. On behalf of the whole WAA board, I wish you all the best for 2016 and I hope to meet you in Paris!

> Sincerely yours, Paolo Perseghin, MD President WAA

W.M.



THE WAA NEWSLETTER

Is produced

by the WAA Operations Office:

199-435 St. Laurent Blvd. Ottawa, ON K1K 2Z8 CANADA

Phone: 613-748-9613 Fax: 613-748-6392

waa@worldapheresis.org

Please direct comments, questions or submissions to the contact above.

WAA WEBSITE

www.worldapheresis.org

Contents

Message from the World Apheresis Association President	Cover
Message from the Incoming WAA President	Page 3
Welcome from the 2016 International Congress Presidents	Page 4
Société Francaise d' Hémaphérèse	Page 6
European Society for Haemapheresis	Page 7
Brazilian Society of Hematology, Hemotherapy and Cell Therapy	Page 8
International Society for Apheresis	Page 9
American Society for Apheresis	Page 10
European Society for Artificial Organs	Page 11
Italian Society of Hemapheresis and Cell Manipulation	Page 12
Turkish Society of Apheresis	Page 13
The Canadian Apheresis Group	Page 14
The Korean Society for Apheresis	Page 15
Indian Society for Apheresis	Page 16
Allied Health	Page 17
Cohn—de Laval Award	Page 18
WAA Turns 30!	Page 20

WAA goals and purposes

1. To provide an organization through which all professional societies dedicated to research and/or clinical practice in apheresis can communicate and collaborate;

To foster global collaboration in scientific investigation, research, clinical applications, education, and exchange of information relating to apheresis and allied fields in clinical and laboratory medicine;
To facilitate the availability of safe and effective apheresis techniques for the collection of donor cells and plasma as well as the removal or modification of blood constituents in disease;

 To encourage and advance high standards of administrative and technical performance in the field of apheresis;

5. To manage a worldwide registry of patients treated by therapeutic apheresis.

The member-organizations of the WAA (alphabetically) are:

ASSOCIATION NAME	ACRONYM Abhh	PRESIDENT Dima Tadeu Covas	REPRESENTING Brazil
Associação Brasileira de Hematolo-gia, Hemoterapia e Terapia Celular	AMMTAC		
Asociación Mexicana de Medicina Transfusional A.C.		Angel Guerra Marquez	Mexico
American Society For Apheresis	ASFA	Eileen Karr	USA
Canadian Apheresis Group	CAG	Gail Rock	Canada
Chinese Society of Infectious Diseases	CSID	Jinlin Hou	P. Rep. of China
European Society for Artificial Organs	ESAO	Thomas Groth	Europe
European Society for Haemapheresis & Haemotherapy	ESFH	Miguel Lozano	Europe
Hellenic Haemapheresis Society	HHS	John Dervenoulas	Greece
Indian Society for Apheresis	ISA	Rakesh Srivastava	India
International Society For Apheresis	ISFA	Wladimir Szpirt	International
Korean Society for Apheresis	KSFA	Kyou-Sup Han	Korea
Philippine Society of Hematology and Blood Transfusion	PSHBT	Jose Antonio S. Quitevis	Philippines
Société Francaise d' Hémaphérèse	SFH	Farhad Heshmati	France
Società Italiana di Emaferesi	SIdEM	Patrizia Accorsi	Italy
Turkish Society of Apheresis	TSA	Fathi Demirkan	Turkey

The WAA Board representative (Councilor) of each association, is listed on the left side of the front cover.

INCOMING PRSIDENT: MESSAGE FROM DR. WILLIAM CLARK



Dr. William F. Clark **President**—Elect

Dear Members of the World Apheresis Association

As incoming president of the WAA I look forward to having the opportunity of meeting with you and gaining your involvement, insights and assistance over the next 2 years in achieving our mutual goals. As your chairperson, nephrologist and member of the CAG I will strive to avoid being nephro or CAG centric. The WAA, as an international organization, is

responsible to a variety of national organizations and needs to commit itself to serving its membership effectively.

Acknowledgements

Before addressing future plans I wish to recognize and thank the previous WAA Board and in particular the President Dr. Paolo Perseghin who has done such an excellent job in helping to reorganize and re-align the WAA as well as the CAG office to ensure a functioning infrastructure to co-ordinate the WAA activities. I also wish to recognize and thank Gail Rock for her successful editorship of the WAA journal Transfusion and Apheresis Science.

Registry, Apheresis Training key to Future Agenda

In regard to my future agenda I will try to be as inclusive and transparent as possible. I will take as a personal mandate in conjunction with member societies and existing infrastructure supporting and coordinating two major areas within the WAA purview. The first area is that of supporting the WAA registry and improving its uptake throughout the member organizations and also seeking funding to provide

greater infrastructural support for this very important exercise. A great deal of work has already been done but the WAA needs to provide more active support both financial and planning. It is extremely important to have an effective registry that can act as a platform for future randomized control trials in the area of apheresis. There is no doubt that many of the diseases we deal with are rare and in order to have the appropriate numbers to test efficacy of treatment eg. Refractory TTP, we will need international collaboration. With a stronger Registry the WAA can act as an ideal platform to facilitate these types of studies.

The second major area of WAA activity should be directed toward educational functions related to both credentialing for apheresis programs, operators and technicians in relation to existing programs to offer a streamlined process in conjunction with involved partners to coordinate with our national scientific societies a robust educational and accreditation program.

Looking Forward to a Collaborative Future

We also look forward to seeking greater collaboration with our national scientific societies in securing stronger involvement by industry in financing our registry and educational programs. We also look forward to 2018 and hopefully together we will have established a more robust, better financed registry that has acted as a platform for at least one or two RTC's and have a recognized accredited educational program for the WAA in conjunction with our national scientific societies.

I look forward to meeting and working with YOU!

Bill Clark. MD FRCPC FACP FASN FCAHS

The World-Wide WAA REGISTRY

member societies for data entry and analysis. As a centers when treatment indications are rare and volunteer registry, it assists in quality assessment and experience limited. Each center enters non-patientimprovement, as well as the formation of Evidence identifiable data (coded). After the end of each year the Based Medicine.

therapeutic of collection of blood stem cells. The aim is to gain insight into the internationally used indications, extent of Go to www.worldapheresis.org for more information. treatment and adverse events (either due to

The WAA Registry is another resource available to procedures or devices) and to facilitate contacts among center receives a file of entered data.

In 2002, the WAA decided to start a world-wide registry We invite you to join the registry. Registration and data apheresis procedures including retrieval is at no cost for registering centers.





Dr. Paolo Perseghin President, WAA

FROM THE CONGRESS PRESIDENTS



Dr. Farhad Heshmati SFH & Congress President

Dear Colleagues and Friends.

The next WAA meeting will be held in the magnificent city of Paris in the spring of 2016 (April 27-29). The meeting will be co-organized jointly by SFH and WAA.

The scientific committee includes the WAA apheresis opinion leaders and other specialists coming from France and from all over the world and covering various medical specialties such as Hematology, Nephrology, Internal Medicine, Immunology, Blood Transfusion, etc.

Moreover, ESFH will contribute to drafting the educational program for international guests.

Based on the contributions and questions of our participants, we anticipate the scientific success of the congress.

cooperation between different society members, and to bring new ones into the "family". On purpose, we invited several society presidents from new countries to attend our congress for the first time.

Apheresis technology progresses, it is getting customized for the patients, thus becoming more efficient and more selective. Benefiting from a sustained R&D investment from suppliers and partners, the protocols are safer, allowing us to gain more experience in underexplored clinical situations

Apheresis centers are able to better comply with the European and international rules of transfusion and cell therapy. Another benefit from the congress will be to deal with the obligations of Continuous Professional Development (CPD), with medical and paramedical education and evaluations. This is why we included several educational sessions organized and chaired by internationally recognized colleagues, allowing us to meet CPD obligations.

In the field of apheresis, both from a technical and a clinical point of view, there are many exiting topics to be discussed or revised due to emerging scientific evidence.

For instance in 2014, the Ebola outbreak in some central Africa countries resulted in many thousands of infected people with a roughly 50 % mortality rate and in more than 7,000 deaths. In many instances, local health systems Each WAA congress is an occasion to strengthen the proved to be inadequate to face the challenge, and only the support given locally by international non-profit organizations such as Médecins sans Frontières, Emergency and others was effective in reducing the death rate.

> Furthermore, in many instances, infected individuals survived Ebola thanks to appropriate, even if somewhat empiric, supportive treatment. This last included antibiotics, hydration and hemocomponent support, the latter including plasma collected from convalescent patients either by

performed in more industrialized countries by using donor apheresis devices (http://www.euro.who.int/__data/assets/ pdf_file/0011/268787/Use-of-Convalescent-Whole-Blood-or-Plasma-Collected-from-Patients-Recovered-from-Ebola-Virus-Disease-for-Transfusion,-as-an-Empirical-Treatmentduring-Outbreaks-Eng.pdf).

More recently, the wide dissemination of the Zika virus epidemic might be potentially of some concern regarding blood procurement and TTD in southern America and in He authored more than 200 scientific papers and has been several Eastern countries.

So, what role could be played in this field by an international scientific society? As we earlier reported, (World Apheresis Association letter to the WHO: the World Apheresis Association urges the development of preparedness plans to make specific plasma available when urgently needed, Transfus Apher Sci. 2014 Dec; 51(3):2-3. doi: 10.1016/ i.transci.2014.11.007), our intervention should be aimed at increasing local professional skills and preparedness to fight epidemic outbreaks, at least by ensuring adequate and effective medical treatment including transfusion support.

It must be emphasized that all of the above is costly, and will require both financial support by national and international authorities and local health personnel training. This latter consideration should be one of our tasks, and we Finally, we thank our industrial partners, societies and consider it worthwhile to foster this aim possibly with the support of companies operating in the field.

It could seem to be ambitious, but I think that it should be considered of general interest both from a scientific point and from an economic point of view. In fact, if we try to estimate all the Ebola epidemic-related costs (medical interventions from abroad, sanitary controls performed all over the world at customs, etc...), it will certainly be cheaper

processing whole blood units or, when the collection was for those who undergo immuno-adsorption or immunomodulating procedures.

During the congress two awards will be given:

The first, the WAA Cohn de Laval award, has been given to Prof. Paul Hocker. In 1979 he was appointed Head of the Intensive Blood Bank in Wien and from 1992 Head of the Dept. for Transfusion Medicine. Prof. Hoecker has twice been President of ESFH.

an invited speaker in countless meetings. His main publications focused on cellular therapies and various aspects of apheresis and red cell treatment. In the last years Prof. Hoecker has devoted himself to educational issues.

The second, the SFH Award, will be presented to to Pr Loic Guillevin: he is a founding member of the French Hemapheresis Society, its General Secretary, President and currently Honorary President. He was a founding member of the World Apheresis Association, and was its Treasurer and then President as well as a founding member of the Cohn de Laval Foundation and Treasurer. He has published more than 800 papers (Pubmed), many in the field of Apheresis.

laboratories for their financial support.


Thanks again to the scientific and organizing committees for their contribution to the success of the congress.

Now ... enjoy the congress

...and enjoy Paris.

to set up and improve appropriate and efficient task forces.

Moreover, more and more clinical data are being collected on the safety of therapeutic apheresis procedures and on patients' clinical outcome through the efforts made by different national registries. Thus, we should put our data together within the WAA registry to rapidly get more scientifically evidence, sound especially for those emerging indications for apheresis, such as for with antipatients neuronal antibodies or



FRENCH SOCIETY FOR HEMAPHERESIS SFH welcomes the world to Paris - April 2016 !

President F. HESHMATI

Vice-presidents

R. GUILLEMAIN O. GARRAUD **General secretary** F. DRISS **General secretary assistants** A. LIONET Treasurer S. SAHEB **Treasurer assistant** Ch. BARISIEN **Registry Manager** T. KANOUNI **Registry Manager Assistants** C. RIDEL

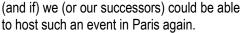
Members

L. ROSTAIND R. DJOUDI **O. HEQUET** A. HUART F. PARQUIN P. POULLIN **SFIH Representation** M. HURTARD **Past Presidents** G. RIFLE A. BUSSEL L. GUILLEVIN G. ANDREU F. SCHOONEMAN J. POURRAT **Honorary President** L.GUILLEVIN



Dear colleagues, Dear friends,

The organization of the WAA/SFH ioint congress is an exceptional event for We US. could organize a similar meeting in 2018, but we do not know when



We have invited the WAA apheresis opinion leaders and other specialists coming from France and all over the world covering Hematology, Nephrology, Internal Medicine, Immunology and Blood transfusion, as members of the scientific committee and as speakers. We thank them for their precious education. contribution.

program is very rich, touching all of the apheresis fields and is available on the website of the congress (http://www.waa-sfh -congress2016.org).

The French legislation progress concerning permanent education which is soon going to be mandatory with a 3-year program for each physician and also the problems related to Conflict of Interest that prohibits the laboratories and companies from supporting the physicians in the congress limits their participation. Despite all these restrictions, we have organized three educational sessions in English and two help. special ones for the French attendants. We thank our usual industrial partners for being so loyal.

Such an event is a rare occasion to meet new colleagues from many countries and share experiences with them, but also to discuss future actions, cooperation and to evaluate the past for a better future.

Another good news: selected oral presentations and abstracts will be



F. Heshmati MD. PhD President. SFH

A little bit about the French society for

published in the next Transfusion Science

Apheresis issue (after the congress).

Hemapheresis: every two years we have organized a new national congress. The next one will be held in the historic city of Montpellier (Mediterranean coast) by the SFH and a local committee (Drs Pascal Latry and Tarik Kanouni).

Educational Day, 2017: In addition, (and if) we (or our successors) could be able between the national congresses, we organize an educational day in Paris (Cochin hospital) and the next one is in November 2017.

> As requested by law in France, the professional societies together form a national professional council in charge of evaluation and proposals for permanent

So we are now working together with 3 other International Congress Program: The final societies (Haemovigilance, Cell Engineering and Cell Therapy, and Blood Transfusion) forming the National Professional Council (CNP-SVTT) aimed at improving professional permanent education at a national level, including apheresis.

> The French society board of directors renews half of the members every two years and the current BOD is listed on the right.

> In conclusion, I would like to express my specials thanks to Dr Françoise Driss, General Secretary and Dr Samir Saheb. Treasurer for their permanent support and

Enjoy Paris, enjoy the congress!

Sincerely yours, Farhad Heshmati, MD PhD **Congress President**

President of the French Society for Hemapheresis

President of the National professional Council V3TC

www.hemapherese.fr

EUROPEAN SOCIETY FOR HAEMAPHERESIS



M. Lozano President, ESFH

Dear Colleagues of WAA,

During 2015, the European Society for Hemapheresis has been working on several activities which are explained as follows.

One of the actions has been to modify the current website of the Society which, although for many years has meet the needs of ESFH, has to be updated according to the current standards of handheld devices and

security. It is expected that the change will be carried out during 2016.

A course of Train the

Nurses was held in

between the 5th and

6th of February of

Trainer

Apheresis

Vienna

ESFH Past—President Hans Vrielink

2015, organized by the ESFH and coordinated by the Past-President, Dr. Hans Vrielink.

i n

for

(Austria)

The course dealt with the different aspects of the apheresis procedures from basic knowledge such as hematology, physiology or different types of calculations to specific characteristics of exchange procedures or pediatric apheresis. The course had 14 attendees coming from around Europe (Austria, Belgium, Great Britain, Italy, Spain, Sweden, Switzerland, the Netherlands) and the USA.

ESFH decided that since in 2016 will be held the XVI WAA /French Society for Hemapheresis in Paris, the Society will not organize the bi-annual meeting that was supposed to be organized in 2016 to avoid duplicities and competition for resources which are every year more and more limited.

However ESFH will participate in the organization of the Paris meeting and will award a prize to the best poster presentation. ESFH has just learnt and is proud to announce that **Prof. Dr. Paul Hoecker**, the secretary of the Society, will receive the WAA Cohn de Laval award as recognition of his long standing dedication and commitment to the field of the apheresis.

For 2018, ESFH has received a bid from Dr. Nelly Carpio of La Fe University Hospital from Valencia, Spain, to organize the ESFH international meeting there jointly with the annual meeting of the Spanish Society of Blood Transfusion and Cellular Therapy. The bid was approved by the Board of Directors of ESFH and now is awaiting the approval of the Board of Directors of the Spanish Society.

Miguel Lozano, MD, PhD President of ESFH

> Miguel Lozano, MD, PhD President, ESFH

ESFH BOARD 2015-2017

ESFH President M. Lozano (Spain)

ESFH Past President: H. Vrielink (Germany)

> ESFH Treasurer: R. Moog (Germany)

> **ESFH Secretary:** P. Hoecker (Austria)

Website: www.esfh.org

eMail: office@esfh.org

For scientific support, and information on European aspects of Apheresis, visit the ESFH website: www.esfh.eu



BRAZILIAN ASSOCIATION OF HEMATOLOGY, HEMOTHERAPY AND CELL THERAPY

WAA's welcomes new member-society: ABHH, May 2015

Associação Brasileira

de Hematologia, Hemoterapia e Terapia Celular

•

•

•

In May, 2015 the Brazilian Association of Hematology, Hemotherapy and Cell Therapy officially became the newest member-society of the WAA.

ABHH BOARD

President **Dimas Tadeu Covas**

Vice-President Helio Moraes de Souza

Administrative Director Eduardo Magalhães Rego

Vice Administrative Director Jorge Vaz Pinto Neto

Treasurer **Dante Langhi Junior**

Vice Treasurer **Alfredo Mendrone Junior**

Scientific Director Carmino Antonio de Souza

RVice Scientific Director Roberto Passeto Falcão

Director of Communications Silvia Maria Meira Magalhaes Vice Director of Communications Junia Mourao

Director of Professional Practice José Francisco Comenali **Marques junior**

Vice Director of **Professional Practice Angelo Maiolino**

Director of International Relations **Jose Orlando Bordin**

Vice Director of International Relations **Carlos Sergio Chiattone**

Website: www.abhh.org.br

Some facts about the ABHH

- ABHH is a non-profit. Civil Association:
- It has 2,515 members; •
- It represents physicians devoted to the • practice of hematology, blood transfusion, cell therapy as well as other professionals in related fields.

In 2016, in partnership with International Societies. ABHH will host several scientific activities in Brazil, including:

- Highlights of ASH in Latin America: in • partnership with the American Society of Hematology (ASH). Porto Alegre-RS, April 29th – 30th
 - 2nd IBAM CLL 2016: International Workshop Ibero American on Chronic Lymphocytic Leukemia. In partnership with Latin American Group on CLL. São Paulo-SP, September 23rd – 24th
- Highlights of ISBT: in partnership with International Society of Blood Transfusion.

Florianopolis-SC. November 10th -13th

Annual Meeting: Brazilian Congress Hematology, of Hemotherapy and Therapy. Cell ΗE ΜΟ Florianopolis-SC, Nov. 10th – 13th

•



Dimas Tadeu Covas. MD, PhD President, ABHH

Committee Regional Meetings

- Red Cell and Iron: São Paulo-SP, June 24th
- Myelodysplastic Syndrome: São Paulo-SP, June 25th
- Transfusion Medicine: Gramado-RS, August 5th - 6th

Distance Education and E-learning programs

- Chronic Lymphocytic Leukemia and Hodgkin Lymphoma
- Myeloproliferative Neoplasms Including Chronic Myeloid Leukemia
- Plasma Cell Disorders (Myeloma)

Submitted by: Dimas Tadeu Covas, MD, PhD President, ABHH

VISTA BRASILEIRA DE HEMATOLOGIA

PUBLICATIONS

Journal of Hematology and Hemotherapy:

- Scientific journal •
- Trimonthly publication •
- Circulation 3.000 copies •
- Only below the Equator Line with a specialty exclusive editorial
- Scientific output rate similar to Chinese and . other emerging Countries publications
 - Indexation: PubMed Central, PubMed Medline, Scielo, Scopus Database, Lilacs, Extramed

Guidelines:

- Chronic Myeloid Leukemia
- Plasma Cell Disorders (Myeloma)
- Thrombocytopenia: ITP, TTP, and aHUS •
- Sickle Cell Disease •
- Myelodysplastic Syndromes
- Myeloproliferative Neoplasms •
- Acute Promyelocytic Leucemia •
- Acute Lymphocytic Leukemia •
- **Transfusion Medicine** •

INTERNATIONAL SOCIETY FOR APHERESIS

International organization disseminates latest in apheresis technologies and clinical applications



W. Szpirt President, ISFA and 2017 **ISFA Congress**

Dear Apheresis Colleagues, ISFA is in the middle

Europe. European Group - mediated ISFA has Dresden International recognisable. Symposium on Apheresis was

the perfect meeting organisation.

preparation for the autumn of 2016, the patients as possible to benefit from efforts to activate young fellows and will probably give nurses more involvement and better awareness.

The 11th ISFA 2017 Congress will take place on May 17th to 20th in the wonderful Tivoli centre in Copenhagen, Denmark. We will discuss how to expand the indications for Apheresis, present the latest achievements and try to combine

the experience of the medical and bioengineering communities in order to refine our tools and techniques.

of an exciting period Latest results on the field of and new activities in transplantation, stem cell production, The eclampsia, coagulation disorders, IgEdiseases. small vessel been vasculitis, severe dyslipidaemias make our founded and the 4th clinical procedures more valuable and

Therapeutic ISFA is the only International society for a Apheresis mainly composed of individual great success in March 2016. I would like members. Almost 500 members from all to congratulate Prof. Bernd Hohenstein over the world join us today. The main and Prof. Ulrich Julius and colleagues on objective of ISFA is to disseminate, on an international basis, the latest and up-todate Apheresis technologies and to foster A new educational meeting is in their clinical application enabling as many Apheresis through the efforts of ISFA.

> member See you in Copenhagen for the 11th ISFA Congress, May 17th - 20th, 2017.

> > Warm regards, W. Szpirt (Denmark) President, 157A and 2017 157A Congress www.isfa2017.dk

The 11th ISFA Congress 17.-20. May 2017 in Copenhagen, Denmark





Dresden International Symposium on Therapeutic Apheresis March 17 – 19, 2016 • Dresden, Germany

Officers & Board of Trustees ISFA 9th Term (2015 - 2017)

> President W. Szpirt (Denmark)

> > **President-elect** Y. Endo (Japan)

Immediate Past-President P. Moriarty (USA)

> **Vice President** A. Torloni (USA), A. Casian (UK), H. Matsuo (Japan)

Secretary Treasurer T. Tani (Japan)

Editor-in Chief T. Akizawa (Japan)

Regional Offices

America: P. Malchesky, P. Moriarty, A. Torloni **Europe:** W. Ramlow, K. Derfler, V. Witt **Pan-Pacific:** M. Mineshima, K. Lin, D. Kong

The Board of Trustees America:

A. Guerra Marquez (Mexico) A. Kaplan (USA) B O Khatri (USA) • P. Malchesky (USA) A. Winkler (USA) • J. Raval (USA) R. Reddy (USA) • F. Siami (USA) M. Mejia Arrequi (Mexico) R. Weinstein (USA)

Europe:

W. Ramlow (Germany) U. Julius (Germany) J. Klinkmann (Germany) J. Rozga (Poland) R. Ponikvar (Slovenia) S. Mitzner (Germany) C. Stefanutti (Italy) J. Kielstein (Germany) V. Witt (Austria) K. Derfler (Austria)

Pan-Pacific:

T. Akizawa (Japan) • H. Chiu (ROC) K. Han (Korea) • N Koga (Japan) K. Yamaji (Japan) • S. Ikeda (Japan) T. Fukuda (Japan) • H. Shoji (Japan) S. Oda (Japan) • L. Li (China)

AMERICAN SOCIETY FOR APHERESIS

Exciting activities and educational programs

ASFA Board of Directors 2015-2016

Officers

President Eileen Karr, RN, BSN, HP (ASCP)

Immediate Past President Marisa Marques, MD

President Elect Bruce Sachais, MD, PhD

Vice President Laura Collins, RN, BSN, HP (ASCP)

Treasurer Joseph (Yossi) Schwartz, MD

Secretary Tanya Ferber, RN

Directors Antonia Hagan-Coonradt

Joseph Swartz, MD, MPH

Yanyun Wu, MD

Michael Linenberger, MD

Pat Friedrich, RN BSN

Rasheed Balogin, MD, FCAP, FASN, HP(ASCP)

Walter Linz, MD MBA

Ex-Officio Ad-Hoc Editor, Journal of Clinical Apheresis Robert Weinstein, MD Robert.Weinstein@umassmem orial.org

> ASFA 37th Annual Meeting

Palm Springs, CA **Grand Hyatt** May 4-7, 2016



Eileen Karr, RN, BSN. HP (ASCP) President, ASFA The American Society of Apheresis (ASFA) would like to invite you to our 2016 annual meeting to be held at the Westin Mission Hills Golf Resort and Spa in Palm Springs, California from May 4-7, 2016.

Organizing The Committee, chaired by ASFA President-Elect, Bruce Sachais, has put together a cutting edge

program of scientific symposia, education sessions, oral and poster abstract presentations and interactive case studies and discussions. We look forward to seeing you there!

The past year has been a very exciting time for . ASFA with many exciting accomplishments.

- ASFA is pleased to announce the appointment of Jeffrey Winters, MD as the new Editor-in-Chief of the Journal of Clinical Apheresis (JCA) as of June 1, 2015.
- ASFA hosted its 36th Annual Meeting at the Grand Hyatt in San Antonio, Texas in May 2015. The meeting was a great success with more than 550 attendees and 15 exhibiting organizations. The Annual Meeting showcased the work of renowned experts in the field of apheresis medicine as well as the extremely successful Red Blood Cell There are many more exciting and ongoing Exchange in Sickle Cell Disease Consensus Conference which took place as a preconference activity.
- ASFA hosted a very successful Regional • Meeting on November 20, 2015 at the Bloodworks Research Institute in Seattle, Washington with over 100 attendees. The aim of this meeting was to provide improved topic specific learning and increased regional networking opportunities.
- The ASFA Special Issue Committee is in the • final stages of the 2016 Journal of Clinical Apheresis (JCA) Special Review Issue, due for publication in June 2016. This issue continues the practice of systematic review and evidence -based approach in the grading and categorization of indications for therapeutic apheresis.
- The Principals of Apheresis Textbook committee has commenced work on the 6th edition, due to be published in 2017.
- We are proud to announce the launch of the

Qualification in Apheresis (QIA) exam developed in partnership with the American Society for Clinical Pathology (ASCP). There are a total of 5 eligibility routes for taking the exam, including one for internationally trained apheresis specialists. Information regarding this exam can be found on the ASCP website: http://www.ascp.org/Board-of-Certification/ Qualification/Step-1/Qualification-in-Apheresis-QIA.html

ASFA continues to partner with the University of California San Diego, School of Medicine Continuing Medical Education to endorse the UC San Diego Essentials and Advances in Apheresis Therapies meeting. This meeting is held March 2-5, 2016 in San Diego, California.

ASFA also partnered with the University Of Virginia School Of Medicine, Office of Continuing Medical Education to endorse the University of Virginia Therapeutic Apheresis Academy held from October 1 -3, 2015. The 2016 dates will be posted soon.

Finally, ASFA has been working on furthering partnerships with external organizations, including American Society for Nephrology, American Society for Hematology, AABB, American Academy of Neurology, World Apheresis Association.

activities so please visit the ASFA website at www.apheresis.org, attend our educational programs or contact us to learn more.

We hope to see you at our 37th Annual meeting in Palm Springs, CA from May 4-7th!

> Best regards, Eileen Galvin Karr RNBSN HP (ASCP) President American Society For Apheresis



EUROPEAN SOCIETY OF ARTIFICIAL ORGANS

Active registry and other programs

development in the area of artificial and various fields of expertise. bioartificial organs with a focus on heart, replacement.



ESAO members are represented by many artificial organ research.

Apheresis is a part of these activities, including an Apheresis Working Group that is focused on a global cooperation of entry and analysis of registry data of all fields of apheresis. It covers more than 60,000 procedures collected in a prospective manner. It is open for any center, at no charge, to participate. This is part of the WAA apheresis registry system.

At each ESAO congress there are apheresis sessions including contributions about stem cell transplantation, immunoadsorption of transplant antibodies, bioartificial organ therapy, combined removal by apheresis with focus on many diseases of different organs.

The ESAO office: Center for Biomedical Technology Danube-University Krems

Attn:

Anita Aichinger, Dr. Karl Dorrekstr. 30; A – 3500 Krems, Austria;

Tel: (+43) 2732 893 - 2633;

eMail: anita.aichinger@donau-uni.ac.at

The European Society of Artificial Organs The benefit is the feed-back of opinions and (ESAO) is a society that covers research and discussions between researchers from the

kidney, liver and lung support and In addition to the Apheresis Working Group, other working groups are active within the ESAO: i.e.:

- Education (with Aleksandar Sikole as chair).
- Heart Support (Ulrich Steinseifer),
- Liver Support (Igor Sauer),
- Tissue Engineering (Nuno Neves),
- Uremic Toxins (Angel Argiles), and

yESAO (Tom Verbelen and Simon Sonntag).

The next ESAO Annual Congress will be different categories such as research, clinics held in Warsaw Poland, September 14-17, and industry and work at the frontline of 2016, with Piotr Ladyzynski as Congress President (abstract deadline March 31, 2016). More information can be found at http://esao2016.ibib.waw.pl/

> The **ESAO Summer School** about 'Bridging Blood Pump Technologies with Organ Transplantation' will be organised by Gerard Rakhorst in Groningen, The Netherlands, 14-15, 2016. Various Julv surgical techniques and assessment of anatomical fitting of prototypes of artificial organs will be demonstrated in a human cadaver.

> The Journal of the ESAO is the International Journal of Artificial Organs (12 issues per year) with website http://www.artificialorgans.com/. Submissions in the area of apheresis are highly welcome.

If you are not yet a member of ESAO you are heartily welcome to register.

More information about the membership as well as future meetings can be found at our homepage www.esao.org.

Sincerely,

Thomas Groth President of ESAO Sunny Eloot, Secretary

ESAO Current Board

President Thomas Groth, Germany

ESAO President Elect Cécile Legallais, France

Past President Bernd Stegmayr, Sweden

> **Secretary General** Sunny Eloot, Belgium

Treasurer Ulrich Kertzscher, Germany

Honorary President Horst Klinkmann, Germany

Honorary Board Member Sergio Stefoni, Italy

Coopted Board Members Birgit Glasmacher, Germany

Rui Reis, Portugal Heinrich Schima, Austria

Governors

Gerardo Catapano, Italy Marek Darowski, Poland Arianna Di Molfetta, Italy Giuseppe Faggian, Italy Joachim Jankowski, Germany Tim Kaufman, Germany Ashraf William Khir, U.K Bengt Lindholm, Sweden Francesco Moscato, Austria Maria Giovanna Trivella, Italy

ESAO-editor Bernd Stegmayr, Sweden

Corporate Members Chair Ares Menon, Germany

Annual General Congress Warsaw, Poland Belgium, Sept. 14-17, 2016

More Information: http:// esao2016.ibib.waw.pl

Italian Society of Hemapheresis and Cell Manipulation

Collaborative society focuses on education and training

Board of Directors:

President Patrizia Accorsi, Pescara

Past President Giustina De Silvestro, Padua

Vice President Angelo Ostuni, Bari

Secretary Michele Vacca, Rome

Treasurer Alessandro Mazzoni, Pisa

Councillors

Marcello **D'Onofrio**, Salerno Giovanni **Inghilleri**, Milano

Alessandra Mancusi, Rome

Luca **Pierelli**. Rome

Chiara Savignano, Udine

Scientific Committee:

Alberto **Bosi**, Florence Francesco **Lanza**, Cremona Laura **Orlando**, Milano Dario **Roccatello**, Torino Alberto **Zanella**, Milano



Patrizia Accorsi President, SIdEM Dear Colleagues and Friends,

With great pleasure in 2015 I was elected to become the next President of the Italian

Society of Haemapheresis and Cellular Manipulation.

Currently our membership is approximately 200 members. The majority being expert physicians in the apheresis field but steadily increasing with nurses and technicians in different fields involved in apheresis procedures.

SIdEM continues to increase its interactive activities thanks to the efforts and the collaboration established with other societies such as the Italian Group of Bone Marrow Transplantation (GITMO), Study Group for Blood Saving Strategies (ANEMO), Italian Society of Nephrology (SIN), and the Italian Nursing Group in Stem Cell Mobilization and Apheresis (GIIMA).

The National Institute of Health schedules several Round Tables during the year and has invited us to take part by presenting data collected in our Therapeutic Apheresis Registry.

These meetings are focused on defining various apheretic topics such as developing

Società Italiana di Emaferesi e Manipolazione Cellulare

quality standards, We loc legislation, clinical future. indications and reimbursements with the benefit to communicate and collaborate with other professionals.

Every year SIdEM organizes scientific events (congress or updating courses). This year the Course will be held in Cagliari, Sardenia, home of spectacular scenery, sparkling sea with many attractions on April 15 - 17, 2016.

Cagilari, 14-16 Aprile 2016

XX





Corso di Aggiornamento in Emaferesi per Personale Infermieristico e Tecnico



- designed and the



The program will address several topics such as productive and therapeutic apheresis, LDL apheresis, stem cell donor safety, haemopoietic stem cells, plasma treatment, plasma exchange, blood component for nontransfusion use and many more topics.

Although at the present time we are faced with some structural and growing difficulties, the SIdEM group continues to focus their energy towards the strengthening of the organization and the continuously growing knowledge related to the apheresis field.

standards, We look forward to meeting you in the near n, clinical future.



TURKISH SOCIETY OF APHERESIS

Progress with education and standardization



The Turkish Society organization.

President Prof. Fatih Demirkan more than members different disciplines of 10 million inhabitants

medicine, including physicians, apheresis for autologous-HCT and technicians and nurses.

The main purpose of our association is to respectively. broaden the knowledge and proper application of apheresis science, supporting Our education and multicenter studies in Turkey actively participated in encourage and communication between colleagues.

education and 2014 HCT Standardization. institutionalization are important aspects of report of Turkey and the TSA. Our society has made a great story of establishment contribution with the preparation of the of the first HCT center in Uzbekistan will Turkish Therapeutic Apheresis Centers appear in the forthcoming issue of the Guide, which was published on March 2010. Transfusion and Apheresis Science As of 2015, we have 73 therapeutic journal in 2016. apheresis centers and 12 education centers of therapeutic apheresis in our country. Following its foundation, TSA has organized Between 2010 and 2013, a total of 44 physicians and 297 apheresis national apheresis meetings, 15th European technicians/nurses were certificated on therapeutic apheresis. In 2015, more than the 14th International Congress of the World 25000 therapeutic apheresis approximately 5000 hematopoietic progenitor cell apheresis procedures were performed in The 10th national meeting with nearly 900 Turkey.

Apheresis database planned

In order to facilitate and standardize data collection, we are planning to establish a TSA sponsored central therapeutic apheresis database in Turkey. On behalf of TSA, our members activated prospective and retrospective national thrombotic microangiopathy registries in 2015. We hope that results of the retrospective national TMA registry will be ready for submission at the end of 2016.

of Apheresis (TSA) Hematopoietic cell transplantation (HCT)

was established at The members of our society have also made the end of 2000 as a great contributions to the field of n o n - p r o f i t hematopoietic cell transplantation (HCT). Especially the last decade witnessed a remarkable increase in HCT activity in Currently, TSA has Turkey. In 2014, 696 pediatric and 2631 100 adult (total 3327) HCT were performed in our from country. Corresponding transplant rates per

> allogeneic-HCT were 226 and 202.

members also multidisciplinary the establishment of the first HCT center in Uzbekistan in 2015. activitv

more than 60 national apheresis courses, 10 Hemapheresis ESFH Congress in 2005, and and Apheresis Association in 2012.

> participants was held in Istanbul (5-8 November 2015). During this meeting we organized an apheresis course for technical stuff, a transfusion course for physicians and hematopoietic cell transplantation course for nurses.

> The 11th national meeting of our society will take place in **Istanbul** at the end of **2016**. We are inviting all colleagues who are interested in apheresis science, to take part in this scientific journey in the fascinating city of Istanbul.



Assoc. Prof. Emre Tekgündüz



Turkish Society of Apheresis

Board of Directors

President Fatih Demirkan

Vice-President Ali Keskin

General Secretary Ali İrfan Emre **Tekgündüz**

> Treasurer Mehmet Ali Erkurt

Research Secretary Leylaqül Kaynar

> Members Burhan **Turqut** Musa Solmaz

WEBSITE: www.aferez.org



CANADIAN APHERESIS GROUP

Expansion of national registry: challenges and rewards

CAG Board

Dr. Gail **Rock** Ottawa, Ontario

Dr. Vincent Laroche Quebec, Quebec

Dr. David **Barth** Toronto, Ontario

Dr. Ronan **Foley** Hamilton, Ontario

Dr. William **Clark** London, Ontario

Dr. Uwais **Qarni** Edmonton, Ontario

Dr. Mary-Margaret **Keating** Halifax, Nova Scotia

Dr. Paul **Yenson** Vancouver, British Columbia





Dr. Gail Rock Chair, CAG

Dear Colleagues,

The Canadian Apheresis Group has had a challenging year. After celebrating our 35th anniversary as a n a t i o n - w i d e organization last year we have begun the process of setting up an

expansion of our standard registry to include more information on the presentation and outcome of patients presenting with a TMA. As we all know, this includes a considerable number of TTP patients and the challenge always is to sort out the various categories of disease under the TMA heading as soon as possible so that optimal therapy can be delivered.

As has often been the case in our studies, there has been a challenge going through the various IRB committees in the country. I am told that this is not unique but I do find it interesting to see that a single protocol can elicit very different responses at different hospitals. However we are hopeful that within the next few months these difficulties will be resolved.

We are also challenged with the consideration of appropriate standards for apheresis training and practice. Because our population is relatively small, and we have no physicians whose full-time position involves apheresis practice, it has been difficult to establish training programs. We have therefore considerable heterogeneity of knowledge and activity across the country, an issue which we feel strongly must be addressed in the near future. However once again there are resource limitations.

We are therefore greatly encouraged to see the development, by ASFA, of the credentialing program. Also, the International Forum section of Transfusion and Apheresis Science will publish, in a sequential manner, reports from different countries and organizations showing how they have addressed this issue. These examples will be useful for organizations like ours who are hoping to develop programs in the near future.

We note with great pride that the incoming president of the WAA is a Canadian, Dr. Bill Clark, from London, Ontario. Bill is a Nephrologist with many years of experience in the apheresis field and with some exciting ideas about the directions for the international organization. We look forward to working with the new board and the new President as they develop the programs of the WAA.

> Gail Rock PhD, MD, FRCP Chair, Canadian Apheresis Group



Members of the Canadian Apheresis Group (CAG) and Canadian Association of Apheresis Nurses (CAAN), gathered in September 2015, in Gatineau, Quebec, to mark the 35th Anniversary of the CAG. Members of the CAG—one of the founding member-societies of the WAA— support the WAA with pride and look forward to working with the various member-societies to share information and improve apheresis practice around the world. The CAG collects data from over 40 centres, on all (over 15,000) plasma exchange procedures and on all stem cell procedures in the country in a national registry, which was expanded in 2015 to include data collection on the TMAs.

The Korean Society for Apheresis

Apheresis news and data update from Korea



Prof. Kyou-Sup Han, M.D. President, KSFA

Society for A p h e r e s i s (KSFA) was established in 1999, and holds an annual symposium in February.

The

The Society T consists of about t 200 members s including physicians and a nurses.

The purposes of the KSFA are to foster collaborative research regarding collection, modification, removal, transfusion, transplantation, and cellular therapy of blood constituents.

The Society serves as an organization for education and exchange of information and ideas concerning apheresis among its members.

Recently, the KSFA has participated in the Asian Academy of Apheresis (AAA) which is mainly organized by Dr. Motoki Yonekawa in Sapporo Hokuyu Hospital to share information among neighbouring countries.

The President of KSFA is Professor Kyou-Sup Han, M.D. (kshanmd@snu.ac.kr) of the Seoul National University Hospital. The Executive of General Affairs is the Professor Hyun Ok Kim, M.D. (hyunok1019@yuhs.ac) of Yonsei University Hospital.

This year, our annual symposium, the 16th Symposium of The KSFA, was held on February 25, 2015 in Seoul. Agenda topics were:

1) Current status of apheresis in Korea,

- 2) Hematopoietic stem cell registry,
- New Technology of therapeutic plasma exchange and its application in Europe.
- Donor apheresis regulations: Global perspectives,
- 5) Plasmapheresis in a wide range of diseases: Updated guidelines,
- 6) Donor vein assessment for hematopoietic stem cell collection,
- 7) Drug removal by plasmapheresis,
- 8) Plasmapheresis in high immunologic risk: Focused on transplantation.

Our next annual symposium (17th Symposium

Korean of The Korean Society for Apheresis) will be iety for held around 22 Feb 2016 in Seoul.

According to the presentation by Professor Kyou-Sup Han M.D., at the 16th Symposium of KSFA, we performed 925,195 apheresis procedures in Korea in 2014 employing about 1,000 apheresis instruments.

The majority (99%) of the procedures were done at the Blood Centers to collect plasma (719,835) and single-donor platelets (53,673). 141,653 Doublecomponent collection (Plasma + Platelets) was also performed.

For donor plasmapheresis, PCS-2 (Haemonetics) and Auto-C (Fresenius Kabi) were equally used. For donor plateletpheresis, Amicus (Fresenius Kabi), MCS (Haemonetics), and Trima (Terumo) are being used.

In hospitals, 5,497 plasmapheresis, 3,042 hematopoietic stem cell collections, and 856 granulocyte collections were performed.

Cobe Spectra (Terumo) was the most popularly used instruments followed by Spectra Optia, Cobe 2991, CS 3000 (Kabi), MCS, Com.Tec, Plasauto-EZ (Asahi), KM8000 (Kuraray) in hospitals.

We publish a regular journal, *Korean Journal of Blood Transfusion*, in conjunction with the Korean Society of Blood Transfusion three times a year.

प्राष्ट्र के सामग्र

수열막되지

1만수열막되지

KSFA President: Professor Kyou-Sup Han, MD

(kshanmd@snu.ac.kr)

Seoul National University Hospital

Executive of General Affairs Professor Hyun Ok Kim, M.D.

(hyunok1019@yuhs.ac)

Yonsei University Hospital

17th Annual Symposium

The Korean Society for Apheresis Feb 2016 Seoul, Korea



Korean Journal of Blood Transfusion Abbreviation: Korean J Blood Trans-

fus Acronym: KJBT Title in Korean: 대한수혈학회지

Publication Frequency: Triannual

Publisher : Korean Society of Blood Transfusion The Korean Society for Apheresis

Language: Korean

The Indian Society for Apheresis Growing society active on many fronts

The

Society

ISA EXECUTIVE

President Rakesh Srivastava

Vice-President A. Lalchandani

Secretary R. Rana

Treasurer S. Kaur

For further information on the ISA organization please Email:

rs6434444@hotmail.com

2016 Annual **Scientific Meeting**

Ghaziabad (U.P.) August, 2016

"The meeting will feature a wide variety of presentations by eminent and invited speakers from the country and overseas."





Dr. Rakesh Srivastava President, ISA

bodies and other responsible citizens of education program. the country who are interested or active in the field of apheresis. As we approach Presently, our priority programs are fund 2016, the ISA continues to progress raising and resource mobilization to steadily with a membership of 249.

Presently, we are actively involved in expansion of apheresis services and ISA is currently coordinating a program research and development in the field of that will provide training courses in therapeutic apheresis in India. New apheresis with the help of I.A.A. hospitals Research Centers for Therapeutic in a northern Indian state as a new state Apheresis & Donor Apheresis are being chapter. established in more cities this year. A library was set up for professionals and An apheresis scientist exchange program the public.

An internet center has been already is already in circulation. established for the benefit of students. medical fraternity and patients. Next year's annual scientific meeting will Development of ISA Apheresis & Medical be held in August at Ghaziabad (U.P.). Research Center is a constant process This meeting will have a wide variety of with developments in the field.

This center is already attracting a large President: Rakesh Srivastava number of national and international Vice-President: A. Lalchandani patients because of its efficiency and Secretary: R. Rana economy combined with quality.

Currently, controlled trials are underway For further information on the ISA for the treatment of scleroderma, organization please contact: Ulcerative Colitis, bronchial asthma and ankylosing spondylitis to study the Email: rs6434444@hotmail.com efficacy of apheresis in these and other routine indications.

ISA is also on the way to conduct and monitor clinical trials for new medical devices and in the treatment of HIV,

Indian HCV, Dengue Hemorrhagic Fever and for Oncology related disorders and Apheresis complications. was

(ISA) established in ISA has served as a consultant to the 1987.

corporate participating in a community health

Indian government on issues related to policy planning and implementation of ISA is a group apheresis. Active socio-medical work of physicians, involving the organization of public s c i e n t i s t s, lectures, seminars, video shows and free n u r s e s, medical camps is being done. Field technicians, workers and health educators of ISA are

> permit us to achieve our scientific and humanitarian goals.

is already active and the Indian Journal of Apheresis, a twice-yearly publication,

ever increasing scientific presentations by eminent and invited speakers from the country and overseas.

Treasurer: S. Kaur

Rakesh Srivastava, President.

Indian Society for Apheresis

MESSAGE FROM ALLIED HEALTH REPRESENTATIVE

"When you are a nurse every day you will touch a life or a life will touch yours."

Submitted by KERRI GALLO, RN CNeph(C) WAA Allied Health Representative

Nursing encompasses autonomous and collaborative care of individuals of all ages, families, groups and communities, sick or well and in all settings.

Nursing includes the promotion of health, prevention of illness, and the care of ill, disabled and dying people. Advocacy, promotion of a safe environment, research, participation in shaping health policy in patient and health systems management, and educations are also key nursing roles. (ICN, 2002).

Apheresis nursing is a specialized area of nursing play a key role in advocating for their patients and practice including the delivery an extracorporeal their families and provide emotional and physical therapy that remove or exchange blood cells and or support. plasma.

an intensive care unit to those who are stable in an improve patient care and to improve patient outpatient setting.

The nurses have many names: a Apheresis Nurse or Overall it is a challenging yet rewarding Plasmapheresis Nurse, Plasma Nurse, or PLEX



Kerri Gallo (Canada) Allied Health Liaison Nurse are a few to mention Specialist skills are required to care for apheresis patient. One such example is the ability to balance

Nurse or, Exchange

(anonymous)

monitoring a patient simultaneously.

Apheresis Nurses

Participation in research and evaluation of evidence-The patients we care for range from the critically ill in based practice is a valuable aspect of the role to outcomes.

> Trans and A

Sc

profession!

The "LISTENING POST

The "Listening Post" is a regular, special section, published in each issue of rrans and A Transfusion and Apheresis Science. It contains articles by and for Apheresis Nurses around the world. Submissions welcome, please contact: Listening Post Editor, Eduard Cojocari, at cag@cagcanada.ca

running an apheresis machine and

Transfusion and Apheresis

Science

Prof. Dr. Paul Höcker: recipient, Cohn—de Laval Award, 2016



Univ. Prof. Dr. med. Paul Höcker

outstanding contributions to the apheresis. discipline of apheresis.

became head of the Intensive established. Blood Bank at the General 1979.

Prof. Dr. Paul Höcker has made therapy, especially stem cells, and therapeutic

In 1986 he received his PhD as associate professor and After his graduation as a in 1992 his full professorship when the University for specialist for internal medicine he Bloodgroup Serology and Transfusion Medicine was

Hospital in Vienna, Austria, in In 2007, Prof. Höcker retired from the University but continued with research and practice in the field of apheresis and medical education. He is now working In this position he advanced the development of as a Medical Director and Consultant at Europlasma.

transfusion medicine in Austria, focusing on cellular

About the Cohn - de Laval Award

The Cohn De Laval Award is the WAA's most International Congress of the World Apheresis prestigious award, designed to recognize individuals Association in recognition of outstanding service and who have made major scientific contributions to the significant scientific contributions to the discipline of discipline of apheresis or who have given outstanding apheresis. service to the WAA or to the discipline.

bronze-cast engraved medal, is presented at the WAA and Dr. Isaac Djerassi, of the USA. Congress by the WAA President.

at the Congress.

extraordinary pioneers of science whose ingenuity, (USA), 1994; Dr. Zennya Yamazaki & Dr. Kohki Ide discoveries and inventions were foundational to the (Japan); 1992; Prof. William Kolff & Dr. Isaac Djerassi evolution of the modern-day practice of apheresis (USA); 1990. science and medicine. The award is presented at each



Dr. Edwin Joseph Cohn, (1892-1953) an American biochemist, became famous for his work at Harvard Medical School on blood

fractionation during World War II. He worked out the techniques for isolating the serum albumin fraction of blood plasma, which is essential for maintaining

the osmotic pressure in the blood vessels, preventing their collapse. Transfusions with purified albumin on the battlefield rescued thousands of soldiers from shock. After the war, Dr. Cohn worked to develop systems by which every component of donated blood would be used, so that nothing would be wasted.

The Cohn-de Laval Award was first presented at the The candidates may be practicing or retired. Usually III International WAA Congress held in Amsterdam, one award is given every two years. The award, a The Netherlands, in April, 1990 to Prof. William Kolff

Previous award recipients include: Dr. Jeane Hester Those awarded are invited to present a special lecture (USA), 2014; Dr. Bernd Stegmayr (Sweden), 2012; Dr. Akira Yamamoto (Japan), 2004; Dr. Gail Rock (Canada), 2002; Dr. Alvaro Pineda (USA), 2000; Dr. The Cohn-de Laval Award is named for two Harvey G. Klein (USA), 1996; Dr. Emil Freireich

Dr. Karl Gustaf Patrik de Laval, (1845-1913) a Swedish engineer, invented the earliest continuous flow centrifugation device in 1877. Although his initial device was a hand-cranked cream separator, he developed several types. Their success established the centrifugal separator as



a useful device in a variety of applications, including the separation of impurities in the petroleum industry, the separation of uranium isotopes in nuclear fuels, and in the design of early apheresis machines. He was elected to the Swedish Parliament in 1888 and later became a member of the senate.

The WAA Official Journal

One of the ways that the World Apheresis Association meets its goals (listed, Pg 1), is through the exchange of scientific information through our official journal, <u>**Transfusion Science and</u>**</u>

Apheresis, which is also the official journal of The European Society for Haemapheresis (ESFH), the Società Italiana Di Emaferesi Manipolazione е Cellulare (SIDEM) Turkish and the Society of Apheresis (TSA).




The WAA Newsletter

- Highlights important developments in apheresis
- Contains news from member Societies,
- Announces new member societies
- Details upcoming meetings and events
- Promotes the exchange of information
- Offers a networking opportunity for apheresis physicians and practitioners world-wide.



Thanks to Terumo for their generous support of this newsletter and the WAA Exhibit booth at the Paris congress.



April, 2016 World Apheresis Association NEWSLETTER - Page 20



World Apheresis Association 1986 - 2016

30 years

1986 - 2016

Happy Anniversary!